



## A. General Information









A5 Degrees offered by your institution:

A5	
A5	
A5	
A5	

## B. ENROLLMENT AND PERSISTENCE


<sup>B1</sup> Institutional Enrollment - Men and Women Provide numbers of students for each of the following categories as of the institution's official fall reporting date or as of October 15, 2017. Note: Report students formerly designated as "first professional" in the graduate cells.

B1		FULL-TIME		PART	-TIME
B1		Men	Women	Men	Women
B1	Undergraduates				
B1					
B1					
B1					
B1	HchU`XY[fYY!gYY_]b[	1	1,321	0	6
B1					
B1	HchU`i bXYf[fUXi UhYg`	1	1,324	1	8
B1	Graduate				
B1					
B1					
B1					
B1	Hchur [fuxi Uhr	65	196	7	38
B1					
B1					
B1	GRAND TOTAL ALL STUDENTS				1,640


B2 Enrollment by Racial /E thnic Category. Provide numbers of undergraduate students for each of the following categories as of the institution's official fall reporting date or as of October 15, 2017. Include international students only in the category "Nonresident aliens." Complete the "Total


	Recipients of a Federal Pell Grant	Recipients of a Subsidized Stafford Loan who did not receive a Pell Grant	Students who did not receive either a Pell Grant or a subsidized Stafford Loan	Total (sum of 3 columes to the left)
For mer ly				
B4 For mer Iy B5				
For mer ly B6				
For mer ly B7				
For mer ly B8 For				
mer ly B9 For				
mer ly B10 For				
mer ly B11		%	%	%

For Two-Year Institutions



B18	
B19	
B19 B20 B21	
B21	



**Retention Rates** 



C1 C1 C1 C1 C1 C1 C1 C1 C1

### **Basis for Selection**

C6

C6	
C6	
C6 C6 C6 C6 C6	
C6	
C6	


C7 Relative importance of each of the following academic and nonacademic factors in first-time, firstyear, degree-seeking (freshman) admission decisions.

C7	Very Important	Important	Considered	Not Considered
C7				•
C7				
07				
C7 C7				
C7				
C7 C7				
C7				
07				
C7 C7				
C7				
C7				

C8B	

C8B C8B

C8C		
C8C C8C C8C C8C		
C8C		
CBC		
C8C C8C		



C8B

	r



C13			]		
C13 C13					
C14 Ap C14	plication closing date			]	
C14					
C14 C14				1	
C15 C15 Are	e first-time, first-year stude	nts accepted for te	erms other than		
	tification to applicants of a	dmission desision	a cont fth: "b'aby a	b'nt'	
C16 100				0 mL	
C16 C16					
C17 Rep	ply policy for admitted appl	licants f2]``]b`cbY`c	b`nŧĽ		
C17 C17					
C17 C17					
C17					

C17 C17 C17 C17 C17 C17 C17 C17

\$

C19 Early admission of high school students

C19		
C19		

C20






# E. ACADEMIC OFFERINGS AND POLICIES

E1 Special study options:

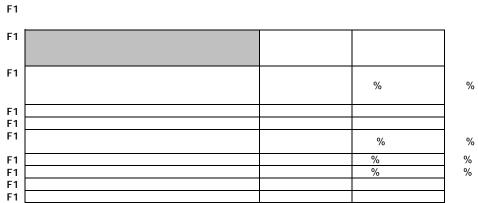
E1	
E1	

E2 This question has been removed from the Common Data Set.

E3 Areas in which all or most students are required to complete some course work prior to graduation:

	Work prior to graduation:	
E3		
Ε3		
Ε3		
E3		
Ε3		
E3		
Ε3		
E3		
Ε3		
E3		
E3		

# F. STUDENT LIFE



%

<b>F</b> 0		
FZ F2	Activities offered	
F2 F2		
FZ F2		
FZ F2		
F2		
FZ F2		
гZ		
F2		
F2 F2		
FZ F2		
F2		
F2 F2		
F2 F2		
F2		
F3	ROTC	

F3		
F3		
F3		
F3		

F4 Housing:

## G. ANNUAL EXPENSES

### GO

Provide 2018-2019 academic year costs of attendance for the following categories that are applicable to your institution.

G1


+	
	l
	[
	1

G5			
G5			
G5		\$	\$
G5			
G5			
G5 G5			
		•	
G5 G5		\$	\$
G5			

H2		
H2		
ΠZ		
H2		
H2		
H2		
H2		

H4	
	316


H5



H7	
H7	
H7	
H7	
H7	

Process for First-Year/Freshman Students

H8	
H8 H8 H8 H8 H8 H8 H8	
H8	



H10		
H10 H10		
H10 H10		
H10		

H11 H11

H12	
H12 H12	
H12	
H12	
H12	

H13	
H13	

H14 H14 H14 H14 H14 H14		
H14		

H15

- |1 |1 |1 |1 |1

11

|1 |1

11

11

### 13 Undergraduate Class Size

13

### Number of Class Sections with Undergraduates Enrolled

13	Undergraduate Class Size (provide numbers)								
13	CLASS	2-9	10-19	20-29	30-39	40-49	50-99	100+	Total
13	SECTIONS								
13	CLASS SUB-	2-9	10-19	20-29	30-39	40-49	50-99	100+	Total
13	SECTIONS								

### J. DEGREES CONFERRED

J1 Degrees conferred between July 1, 2016 and June 30, 2017 J1

J1	Category	Diploma/Certificates	Associate	Bachelor's	CIP 2010 Categories to Include
J1					
J1 J1					
J1 J1					
J1					
J1 J1					
J1 J1					
J1					
J1					
J1 J1					
J1 J1					
J1 J1					
J1					
J1					l
J1					

White:
* Women's center:
Work experience (as admission factor):
Financial Aid Definitions
Awarded aid

External scholarships and grants:

Financial aid applicant	any one of
Indebtedness	
	should
Institutional scholarships and grants	
Financial need	
Need-based aid	
Need-based scholarship or grant aid	
Need-based self-help aid	
Non-need-based scholarship or grant aid	
Note: Suggested order of precedence for c	ounting non-need money as need-based:
Non-need-based self-help aid	
Private student loans	
Work study and employment	